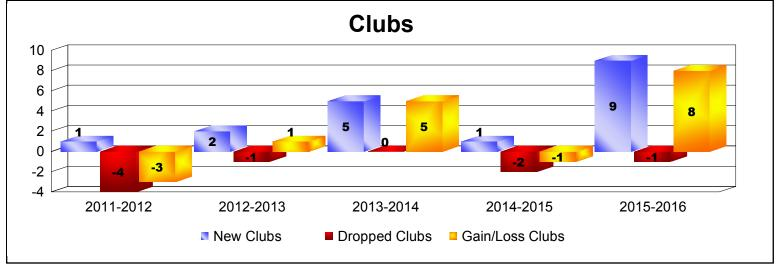
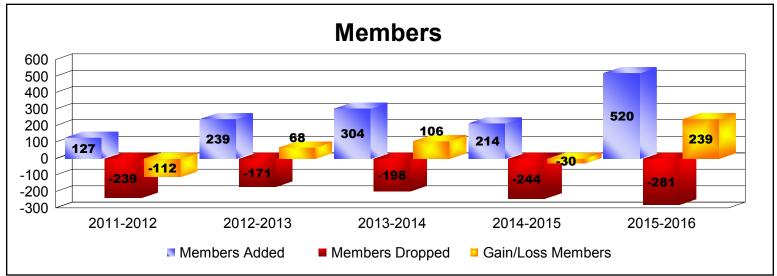
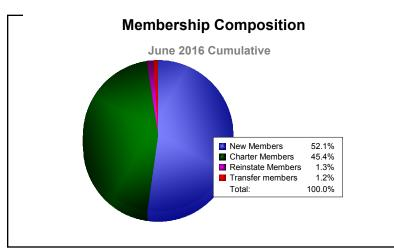
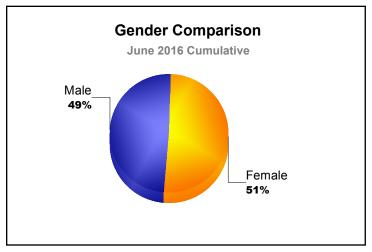
District G 1 As of June 2016 Cumulative

Year	New Clubs	Dropped Clubs	Gain/ Loss Clubs	New Members	Charter Members	Reinstate Members	Transfer Members	Total Member Added	Total Members Dropped	Gain/ Loss Members
2011-2012	1	-4	-3	106	20	1	0	127	-239	-112
2012-2013	2	-1	1	135	42	60	2	239	-171	68
2013-2014	5	0	5	158	138	7	1	304	-198	106
2014-2015	1	-2	-1	164	45	4	1	214	-244	-30
2015-2016	9	-1	8	271	236	7	6	520	-281	239
Average	4	-2	2	167	96	16	2	281	-227	54









MBR0065 Page 1 of 1 9/15/2016 10:42:00AM